

The New Jersey Reconstruct, Rehabilitate, Elevate and Mitigate (RREM) Program

Model Home Designs



Four Bedroom Binder



Four Bedroom - Standard

Model Home Designs

Crest Oyster Creek Lavallette





THE "CREST"

ONE STORY, FOUR BEDROOM, TWO BATH	
CONDITIONED SPACE	1,628 sq. ft.
Covered Porch	189 sq. ft.
Total:	1,817 sq. ft.



New Jersey Reconstruct, Rehabilitate, Elevate and Mitigate (RREM) Program "STANDARD" MODEL HOME DESIGNS









Owner Signature:

Date:

FRADITIONAL



THE "OYSTER CREEK"

ONE STORY, FOUR BEDROOM, ONE AND ONE HALF BATH	
CONDITIONED SPACE	1,778 sq. ft.
Covered Porch	325 sq. ft.
Total:	2,103 sq. ft.



New Jersey Reconstruct, Rehabilitate, Elevate and Mitigate (RREM) Program "STANDARD" MODEL HOME DESIGNS



ВЕDROOM #2 11'x10'

ВЕDROOM #4 10'x12'

THE "LAVELLETTE"

Two Story, Four Bedroom,	One and One Half Bath
CONDITIONED SPACE	1,874 sq. ft.
Covered Porch	241 sq. ft.
Тоты:	2 115 so et











Owner Signature:

Date:

CRAFTSMAN

VICTORIAN

RADITIONAL

Four Bedroom - Savings

Model Home Designs

Ocean Middlesex Union





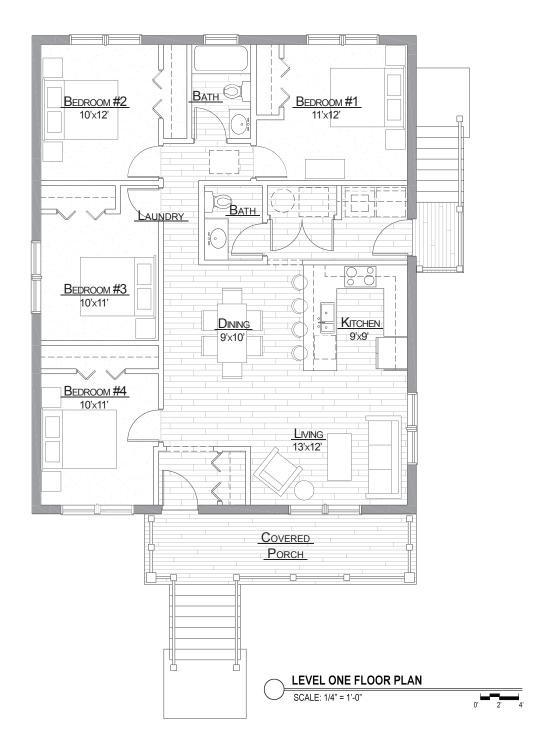
THE "OCEAN"

ONE STORY, FOUR BEDROOM, TWO BATH	1
CONDITIONED SPACE	1,402 sq. ft.
Covered Porch	129 sq. ft.
Total:	1,531 sq. ft.



New Jersey Reconstruct, Rehabilitate, Elevate and Mitigate (RREM) Program "SAVINGS" MODEL HOME DESIGNS





THE "MIDDLESEX"

ONE STORY, FOUR BEDROOM, ONE AND ONE HALF BATH	
CONDITIONED SPACE	1,328 sq. ft.
Covered Porch	139 sq. ft.
Total:	1 467 so et



1,46/ SQ. FT. New Jersey Reconstruct, Rehabilitate, Elevate and Mitigate (RREM) Program "SAVINGS" MODEL HOME DESIGNS





THE "UNION"

Two Story, Four Bedroom, One and One Half Bath	
CONDITIONED SPACE	1,606 sq. ft.
Covered Porch	<u>166 sq. ft.</u>
Total:	1,772 sq. ft.









Maximum Allowed

Model Home Designs

Truman
Garfield
McKinley
Madison
Harrison
Grant



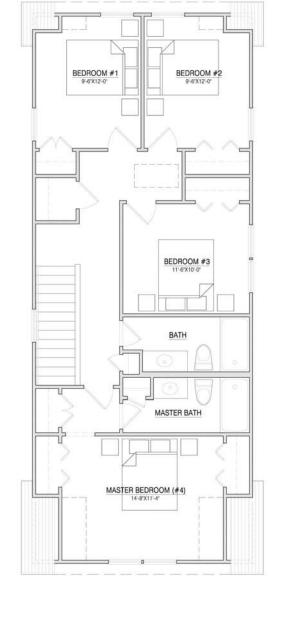
THE "TRUMAN"

 Two Story, Four Bedroom

 Conditioned Space
 1,880 sq. ft.

 Covered Porch
 124 sq. ft.

 Total:
 2,004 sq. ft.







COVERED PORCH











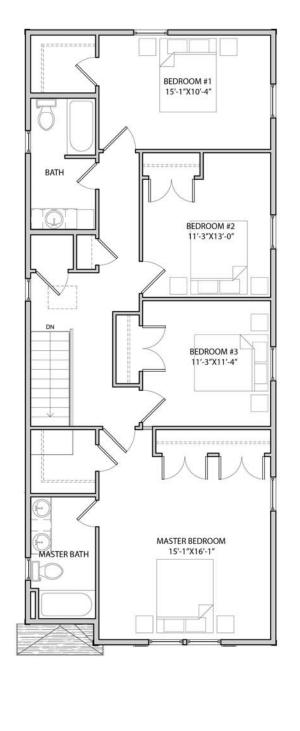




LIVING ROOM 21'-1"X15'-6" DINING/BREAKFAST KITCHEN 17'-4"X13'-6" STUDY/DINING 15'-1"X11'-10"

LEVEL ONE FLOOR PLAN

SCALE: 1/4" = 1'-0"



LEVEL TWO FLOOR PLAN

SCALE: 1/4" = 1'-0"

THE "GARFIELD"

 Two Story, Four Bedroom
 2,342 sq. ft.

 Conditioned Space
 2,342 sq. ft.

 Covered Porch
 23 sq. ft.

 Total:
 2,365 sq. ft.

















THE "McKINLEY"

Two Story, Four Bedroom

 CONDITIONED SPACE
 1,867 sq. ft.

 COVERED PORCH
 241 sq. ft.

 TOTAL:
 2,108 sq. ft.















THE "MADISON"

Two Story, Four Bedroom

 CONDITIONED SPACE
 2,252 sq. ft.

 COVERED PORCH
 75 sq. ft.

 TOTAL:
 2,327 sq. ft.













COLOR SCHEME C





THE "HARRISON"



Two Story, Four Bedroom	
CONDITIONED SPACE	2,083 sq. ft.
COVERED PORCH AND BALCONY	307 sq. ft.
Total:	2,390 sq. ft.





LEVEL ONE FLOOR PLAN

SCALE: 1/4" = 1'-0"



LEVEL TWO FLOOR PLAN

SCALE: 1/4" = 1'-0"

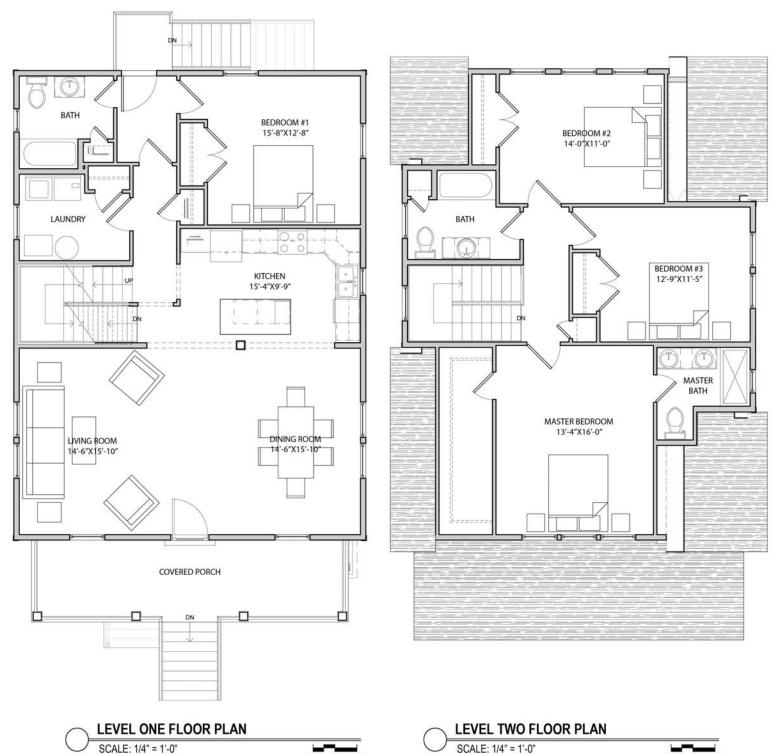








THE "GRANT"



Two Story, Four Bedroom	
CONDITIONED SPACE	2,133 sq. ft.
Covered Porch	189 sq. ft.
Total:	2,322 sq. ft.











COLOR SCHEME C



